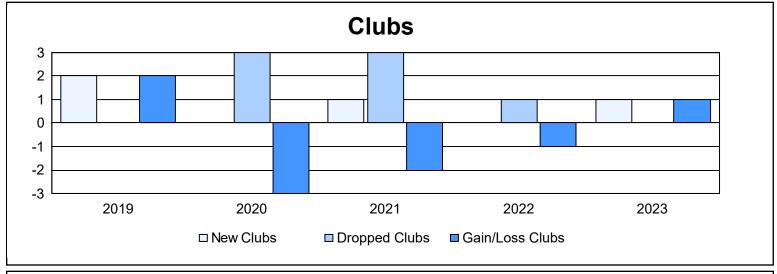
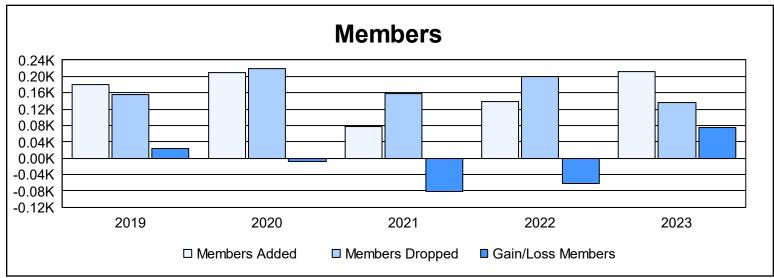
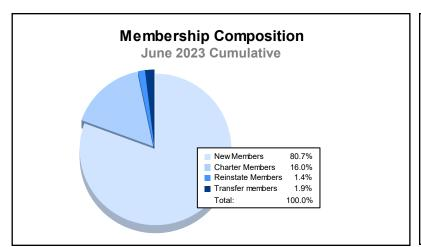
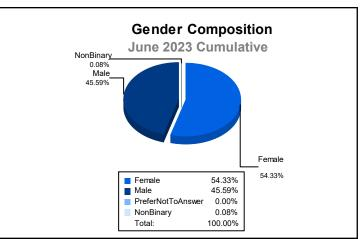
District LD 2 As of June 2023 Cumulative

Year	New Clubs	Dropped Clubs	Gain/ Loss Clubs	New Members	Charter Members	Reinstate Members	Transfer Members	Total Member Added	Total Members Dropped	Gain/ Loss Members
2018-2019	2	0	2	123	53	1	2	179	156	23
2019-2020	0	3	-3	189	1	3	16	209	218	-9
2020-2021	1	3	-2	44	32	1	0	77	158	-81
2021-2022	0	1	-1	102	1	27	8	138	199	-61
2022-2023	1	0	1	171	34	3	4	212	136	76
Average	1	1	-1	126	24	7	6	163	173	-10









MBR0065 Page 2 of 2 10/6/2023 2:52:01PM